IEC Appliance Inlet C14 or C18, sandwich Mounting, PCB-Terminal



Snap-in version Sandwich/rear-side PCB



IEC connector C14 or C18 Screw-on mounting PCB





See below:

Approvals and Compliances

70° C



Description

- Panel mount :
- Snap-in or screw-on mounting on PCB, sandwich / rear-side
- Appliance Inlet , Pin temperature 70 $^{\circ}\text{C}$, protection class I or II
- V-Lock notch standard
- For PCB mounting

Other versions on request

- Ground terminal with quick-connect terminal or solder terminal

pdf data sheet, html datasheet, General Product Information, Approvals, Distributor-Stock-Check, Accessories, Detailed request for product

Technical Data

| Ratings IEC | 10A / 250VAC; 50Hz |
|-----------------------------|---|
| Ratings UL/CSA | 15 A / 250 VAC; 60 Hz |
| Dielectric Strength | > 3 kVAC between L-N |
| | > 3 kVAC between L/N-PE |
| | (1 min/50 Hz) |
| Allowable Operation Tempe- | -25 °C to 70 °C |
| rature | |
| IP-Protection | front side IP40 acc. to IEC 60529 |
| Protection against electric | Suitable for appliances with protection |
| shock | class I or II acc. to IEC 61140 |
| Terminal | For PCB mounting: Ground terminal: |
| | Quick connect or solder terminals, an- |
| | gled or straight |
| Panel Thickness S | Sandwich/rear-side: 1.5/2/2.5/3 mm |
| Material: Housing | Thermoplastic, black, UL 94V-0 |
| | |

| Appliance inlet/-outlet | C14 / C18 acc. to IEC 60320-1, UL 60320-1, CSA C22.2 no. 60320-1 |
|-------------------------|--|
| | (for cold conditions) pin-temperature 70 °C, 10A, Protection Class I or II |

Approvals and Compliances

Detailed information on product approvals, code requirements, usage instructions and detailed test conditions can be looked up in Details about Approvals

SCHURTER products are designed for use in industrial environments. They have approvals from independent testing bodies according to national and international standards. Products with specific characteristics and requirements such as required in the automotive sector according to IATF 16949, medical technology according to ISO 13485 or in the aerospace industry can be offered exclusively with customer-specific, individual agreements by SCHURTER.

Approvals

The approval mark is used by the testing authorities to certify compliance with the safety requirements placed on electronic products. Approval Reference Type: GSP2

| Approval Logo | Certificates | Certification Body | Description |
|-----------------|---------------|--------------------|--|
| 10 | VDE Approvals | VDE | Certificate Number: 40012767 |
| c FU °us | UL Approvals | UL | UR File Number: E96454 |
| (11) | CCC Approvals | CCC | CCC Certificate Number: 2006010204183838 |

Product standards

Product standards that are referenced

| Organization | Design | Standard | Description |
|--------------|-----------------------|-----------------------|---|
| <u>IEC</u> | Designed according to | IEC 60320-1 | Appliance couplers for household and similar general purposes |
| (UL) | Designed according to | UL 60320-1 | Standard for Attachment Plugs and Receptacles |
| CSA Group | Designed according to | CSA C22.2 no. 60320-1 | General Use Receptacles, Attachment Plugs, and Similar Wiring Devices |

Application standards

Application standards where the product can be used

| Organization | Design | Standard | Description |
|--------------|--------------------------------|----------------|--|
| <u>IEC</u> | Suitable for applications acc. | IEC/UL 62368-1 | Audio/video, information and communication technology equipment - Part 1: Safety requirements |
| <u>IEC</u> | Suitable for applications acc. | IEC 60335-1 | Safety of electrical appliances for household and similar purposes. Meets the requirements for appliances in unattended use. This includes the enhanced requirements of glow wire tests acc. to IEC 60695-2-11 or -12 & -13. |

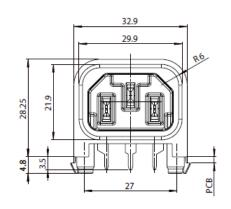
Compliances

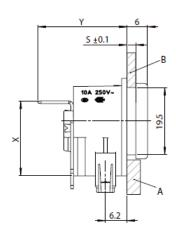
The product complies with following Guide Lines

| The product complies v | With following Guide Lines | | |
|------------------------|--------------------------------|-------------|--|
| Identification | Details | Initiator | Description |
| CE | CE declaration of conformity | SCHURTER AG | The CE marking declares that the product complies with the applicable requirements laid down in the harmonisation of Community legislation on its affixing in accordance with EU Regulation 765/2008. |
| UK CA | UKCA declaration of conformity | SCHURTER AG | The UKCA marking declares that the product complies with the applicable requirements laid down in the British Amendment of Regulation (EC) 765/2008. |
| RoHS | RoHS | SCHURTER AG | Directive RoHS 2011/65/EU, Amendment (EU) 2015/863 |
| © | China RoHS | SCHURTER AG | The law SJ / T 11363-2006 (China RoHS) has been in force since 1 March 2007. It is similar to the EU directive RoHS. |
| REACH | REACH | SCHURTER AG | On 1 June 2007, Regulation (EC) No 1907/2006 on the Registration, Evaluation, Authorization and Restriction of Chemicals 1 (abbreviated as "REACH") entered into force. |
| V -Lock | | SCHURTER AG | V-Lock system are based on a matching plug-dose combination. The connector is equipped with a notch intended for use with the latching cordset. The cord latching system prevents against accidental removal of the cordset. |
| 00 | White Paper Glow wire test | SCHURTER AG | Meets the requirements of IEC 60335-1 for appliances in unattended use. This includes the enhanced requirements of glow wire tests acc. to IEC 60695-2-11 or -12 &-13. |
| | | | |

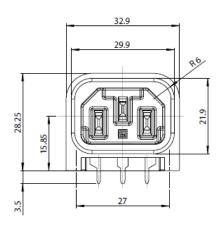
Dimensions [mm]

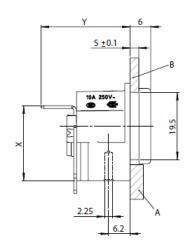
Snap-in mounting



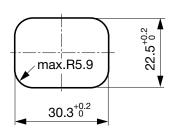


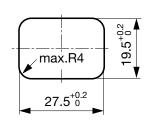
Screw-on mounting





| | QC contact a | angle version | sion QC contact straight version | |
|---|--------------|---------------|----------------------------------|---------|
| Z | 6.3x0.8 | 4.8x0.8 | 6.3x0.8 | 4.8x0.8 |
| Х | 22.5 | 22.5 | 31.5 | 30.5 |
| Υ | 26.5 | 26 | 16.5 | 16.5 |



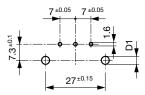


A: Rear panel mounting

B: Sandwich mounting

Drilling diagrams

Drilling diagram



d1 = 6 \pm 0.05 for Snap-in mounting d1 = 3.6 \pm 0.05 for screw-on mounting with self-tapping screws 3 mm (EJOT-PT), 2 screws enclosed

All Variants

| Protection Class | PCB mounting | Panel Thickness s [mm] | Terminal | Ground terminal | Cover | Order Number |
|------------------|--------------|------------------------|----------|-----------------------|-------|--------------|
| 1 | Snap-in | 1.5 | QC 6.3 | 90° to PIN-axis | | GSP2.9205.13 |
| 1 | Snap-in | 1.5 | QC 4.8 | 90° to PIN-axis | | GSP2.9901.13 |
| I | Snap-in | 1 | QC 4.8 | in line with PIN-axis | | GSP2.9203.11 |
| 1 | Snap-in | 1.2 | QC 4.8 | in line with PIN-axis | | GSP2.9203.12 |
| I | Snap-in | 1.5 | QC 4.8 | in line with PIN-axis | | GSP2.9203.13 |
| 1 | Snap-in | 2 | QC 4.8 | in line with PIN-axis | | GSP2.9203.14 |
| I | Snap-in | 2.5 | QC 4.8 | in line with PIN-axis | | GSP2.9203.15 |
| 1 | Snap-in | 3 | QC 4.8 | in line with PIN-axis | | GSP2.9203.16 |
| 1 | Snap-in | 1.5 | QC 4.8 | in line with PIN-axis | | GSP2.9903.13 |
| 1 | Snap-in | 1.5 | QC 4.8 | in line with PIN-axis | • | GSP2.9213.13 |
| 1 | Snap-in | 2 | QC 4.8 | in line with PIN-axis | • | GSP2.9213.14 |
| 1 | Snap-in | 2.5 | QC 4.8 | in line with PIN-axis | • | GSP2.9213.15 |

| Protection Class | PCB mounting | Panel Thickness s [mm] | Terminal | Ground terminal | Cover | Order Number |
|------------------|--------------|------------------------|----------|-----------------------|-------|--------------|
| I | Snap-in | 3 | QC 4.8 | in line with PIN-axis | • | GSP2.9213.16 |
| I | Screw | 3 | QC 4.8 | 90° to PIN-axis | • | GSP2.9113.16 |
| I | Screw | 1 | QC 4.8 | in line with PIN-axis | | GSP2.9103.11 |
| 1 | Screw | 1.5 | QC 4.8 | in line with PIN-axis | | GSP2.9103.13 |
| I | Screw | 2 | QC 4.8 | in line with PIN-axis | | GSP2.9103.14 |
| I | Screw | 2.5 | QC 4.8 | in line with PIN-axis | | GSP2.9103.15 |
| I | Screw | 3 | QC 4.8 | in line with PIN-axis | | GSP2.9103.16 |
| I | Screw | 1.5 | QC 4.8 | in line with PIN-axis | • | GSP2.9113.13 |
| I | Screw | 2 | QC 4.8 | in line with PIN-axis | • | GSP2.9113.14 |
| I | Screw | 2.5 | QC 4.8 | in line with PIN-axis | • | GSP2.9113.15 |
| II | Snap-in | 1.5 | - | - | | GSP2.9200.13 |
| II | Snap-in | 2.5 | - | - | | GSP2.9200.15 |
| II | Snap-in | 1.5 | - | - | • | GSP2.9210.13 |
| II | Snap-in | 2 | - | - | • | GSP2.9210.14 |
| II | Snap-in | 2.5 | - | - | • | GSP2.9210.15 |
| II | Snap-in | 3 | - | - | • | GSP2.9210.16 |
| II | Screw | 1.5 | - | - | | GSP2.9100.13 |
| II | Screw | 3 | - | - | | GSP2.9100.16 |
| II | Screw | 2 | QC 4.8 | - | • | GSP2.9110.14 |
| II | Screw | 2.5 | - | - | • | GSP2.9110.15 |

Most Popular.

Availability for all products can be searched real-time: https://www.schurter.com/en/info-center/support-tools/stock-check-distributors

Additional version on request, e.g.: Ground terminal straigt or quick-connect terminal 6,3 x 0,8 mm

Packaging unit

50 Pcs

Mating Outlets/Connectors

Category / Description

Connector Overview complete



| 4782 Mounting: Power Cord, 3 x 1 mm² / 3 x 18 AWG, Cable, Connector: IEC C13 | 4782 |
|---|---------|
| 4785 Mounting: Power Cord, 3 x 1 mm² / 3 x 18 AWG, Cable, Connector: IEC C13 | 4785 |
| 4300-06 Mounting: Power Cord, 3 x 1 mm ² / 3 x 18 AWG, Cable, Connector: IEC C13 | 4300-06 |
| 4781 Mounting: Power Cord, Cable, Connector: IEC C15 | 4781 |
| 4784 Mounting: Power Cord, 3 x 1 mm ² / 3 x 18 AWG, Cable, Connector; IEC C15 | 4784 |

Interconnection Cord Overview complete



| Cord Sets 10 A, Interconnection, 2.0 m, IEC H05VV-F3G1.0, black | 6007.0204 |
|--|-----------|
| Cord Sets 10 A, Interconnection, 1.0 m, Connector IEC C13, H05VV-F3G1.0, black | 6007.0212 |
| Cord Sets 10 A, Interconnection, 2.0 m, Connector IEC C13, H05W-F3G1.0, black | 6007.0214 |

Power Supply Cord Overview complete



| Cord Sets 10 A, Europlug, 2.5 m, Connector IEC C13, H05VV-F3G1.0, black | 6004.0215 |
|--|-----------|
| Cord Sets 10 A, Europlug, 2.5 m, Connector IEC C13, H05VV-F3G1.0, black | 6003.0215 |
| Cord Sets 10 A, uninsulated wires, 2.0 m, Connector IEC C13, H05VV-F3G1.0, black | 6000.0224 |
| Cord Sets 10 A, uninsulated wires, 2.0 m, Connector IEC C13, H05VV-F3G1.0, black | 6000.0214 |
| Cord Sets 10 A, United Kingdom, 2.5 m, Connector IEC C13, H05VV-F3G1.0, black | 6044.0215 |

•••

Category / Description



Power Supply or Interconnection Cord Overview complete

Cord Sets 10 A, United Kingdom, 2.0 m, Connector IEC H05VV-F3G1.0, black

6044.0204

Mating Outlets/Connectors shuttered



Connector Overview complete

4783 Mounting: Power Cord, 3 x 1 mm 2 / 3 x 18 AWG, Cable, Connector: IEC C13

4783



Power Cord Overview complete

VAC13KS, Overview, V-Lock cord retaining, diverse Connector IEC C13, diverse, black VAC13KS $VAC17KS, V-Lock\ cord\ retaining,\ diverse\ m,\ Connector\ IEC\ C17,\ diverse,\ black\ /\ grey\ /\ white$ VAC17KS

Connectors